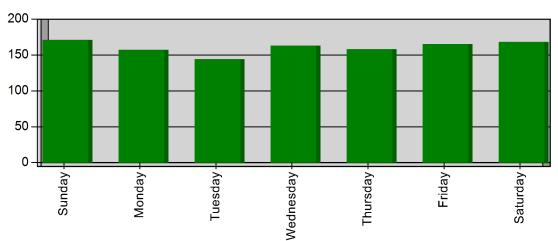
Aurora, OR

This report was generated on 1/3/2024 2:21:08 PM



Incidents by Day of the Week for Date Range

Start Date: 01/01/2023 | End Date: 12/31/2023



DAY OF THE WEEK	# INCIDENTS
Sunday	171
Monday	157
Tuesday	144
Wednesday	163
Thursday	158
Friday	165
Saturday	168
TOTAL	1126



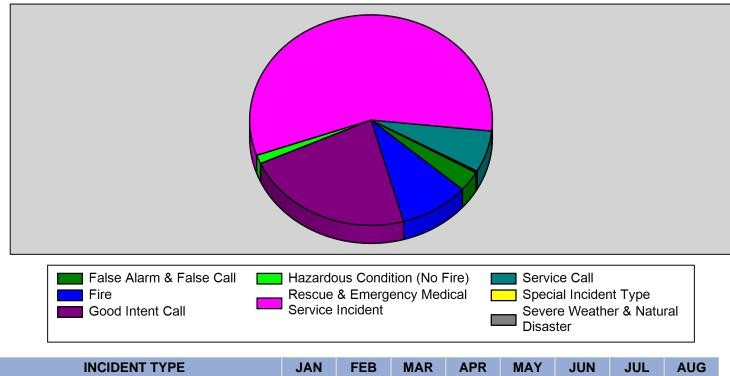
Aurora, OR

This report was generated on 1/3/2024 2:21:50 PM



Major Incident Types by Month for Date Range

Start Date: 01/01/2023 | End Date: 12/31/2023



INCIDENT TYPE	JAN	FEB	MAR	APR	MAY	JUN	JUL	AUG
False Alarm & False Call	3	4	2	1	1	3	2	3
Fire	2	3	8	11	10	12	23	17
Good Intent Call	16	14	26	21	21	23	33	23
Hazardous Condition (No Fire)	2	1		1	1	1	1	3
Rescue & Emergency Medical Service Incident	45	70	49	52	52	70	57	58
Service Call	6	2	5	5	5	7	8	11
Severe Weather & Natural Disaster							1	
Special Incident Type			1				1	
Total	74	94	91	91	90	116	126	115



emergencyreporting.com Doc Id: 495 Page # 1 of 2

INCIDENT TYPE	SEP	ОСТ	NOV	DEC	TOTAL
False Alarm & False Call	4	7		5	35
Fire	7	3	6	2	104
Good Intent Call	15	19	22	21	254
Hazardous Condition (No Fire)	2		2	1	15
Rescue & Emergency Medical Service Incident	50	47	51	42	643
Service Call	9	6	5	3	72
Severe Weather & Natural Disaster					1
Special Incident Type					2
Total	87	82	86	74	1126



Only REVIEWED incidents included

emergencyreporting.com Doc Id: 495 Page # 2 of 2

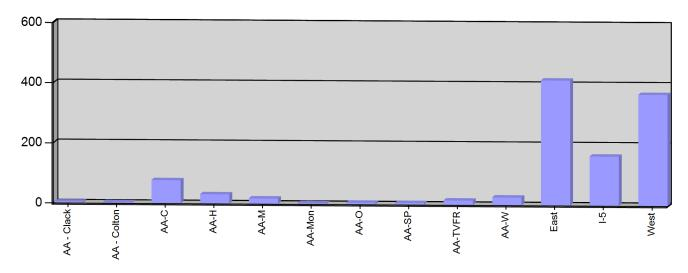
Aurora, OR

This report was generated on 1/3/2024 2:22:28 PM



Incident Count per Zone for Date Range

Start Date: 01/01/2023 | End Date: 12/31/2023



ZONE	# INCIDENTS
AA - Clack - Assist Agency-Clackamas	3
AA - Colton - Assist Agency-Colton	2
AA-C - Assist Agency-Canby	76
AA-H - Assist Agency-Hubbard	30
AA-M - Assist Agency-Molalla	17
AA-Mon - Assist Agency-Monitor	2
AA-O - Assist Agency-OTHER	5
AA-SP - Assist Agency-St. Paul	5
AA-TVFR - Assist Agency-TVFR	14
AA-W - Assist Agency-Woodburn	25
East - East of I-5	415
I-5 - On Interstate 5	163
West - West of I-5	369
TOTAL:	1126

Zone information is defined on the Basic Info 3 screen of an incident. Only REVIEWED incidents included. Archived Zones cannot be unarchived.



emergencyreporting.com Doc Id: 270 Page # 1 of 1

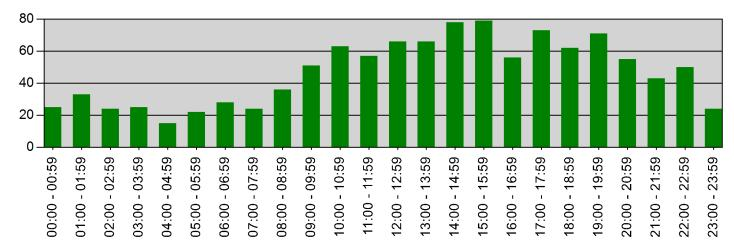
Aurora, OR

This report was generated on 1/3/2024 2:23:19 PM



Incidents by Hour for Date Range

Start Date: 01/01/2023 | End Date: 12/31/2023



HOUR	# of CALLS
00:00 - 00:59	25
01:00 - 01:59	33
02:00 - 02:59	24
03:00 - 03:59	25
04:00 - 04:59	15
05:00 - 05:59	22
06:00 - 06:59	28
07:00 - 07:59	24
08:00 - 08:59	36
09:00 - 09:59	51
10:00 - 10:59	63
11:00 - 11:59	57
12:00 - 12:59	66
13:00 - 13:59	66
14:00 - 14:59	78
15:00 - 15:59	79
16:00 - 16:59	56
17:00 - 17:59	73
18:00 - 18:59	62
19:00 - 19:59	71
20:00 - 20:59	55
21:00 - 21:59	43
22:00 - 22:59	50
23:00 - 23:59	24



Only REVIEWED incidents included