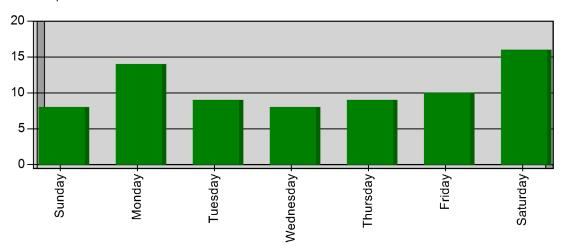
Aurora, OR

This report was generated on 1/3/2024 2:20:55 PM



Incidents by Day of the Week for Date Range

Start Date: 12/01/2023 | End Date: 12/31/2023



DAY OF THE WEEK	# INCIDENTS
Sunday	8
Monday	14
Tuesday	9
Wednesday	8
Thursday	9
Friday	10
Saturday	16

TOTAL 7

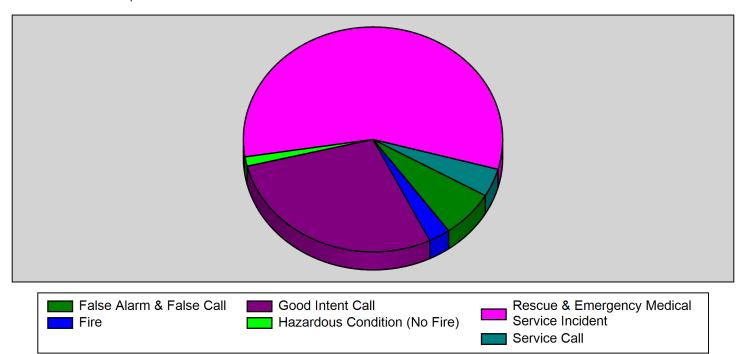
Aurora, OR

This report was generated on 1/3/2024 2:21:33 PM



Major Incident Types by Month for Date Range

Start Date: 12/01/2023 | End Date: 12/31/2023



INCIDENT TYPE	DEC	TOTAL
False Alarm & False Call	5	5
Fire	2	2
Good Intent Call	21	21
Hazardous Condition (No Fire)	1	1
Rescue & Emergency Medical Service Incident	42	42
Service Call	3	3
Total	74	74

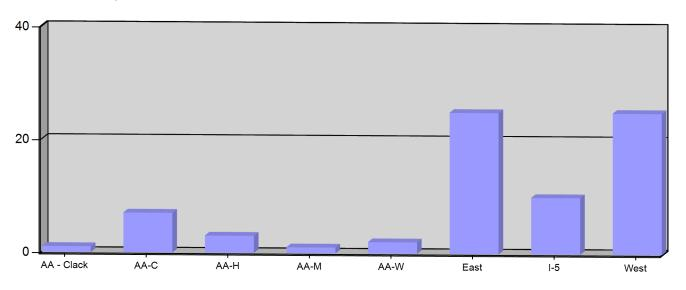
Aurora, OR

This report was generated on 1/3/2024 2:22:15 PM



Incident Count per Zone for Date Range

Start Date: 12/01/2023 | End Date: 12/31/2023



ZONE	# INCIDENTS
AA - Clack - Assist Agency-Clackamas	1
AA-C - Assist Agency-Canby	7
AA-H - Assist Agency-Hubbard	3
AA-M - Assist Agency-Molalla	1
AA-W - Assist Agency-Woodburn	2
East - East of I-5	25
I-5 - On Interstate 5	10
West - West of I-5	25

TOTAL: 74

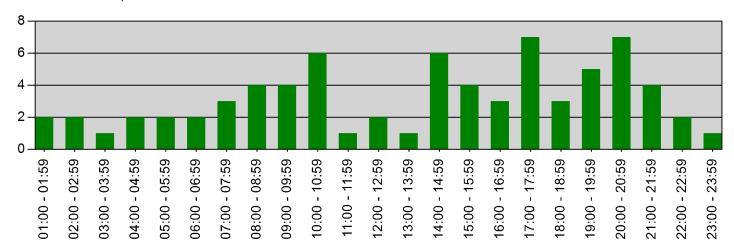
Aurora, OR

This report was generated on 1/3/2024 2:23:08 PM



Incidents by Hour for Date Range

Start Date: 12/01/2023 | End Date: 12/31/2023



HOUR	# of CALLS
01:00 - 01:59	2
02:00 - 02:59	2
03:00 - 03:59	1
04:00 - 04:59	2
05:00 - 05:59	2
06:00 - 06:59	2
07:00 - 07:59	3
08:00 - 08:59	4
09:00 - 09:59	4
10:00 - 10:59	6
11:00 - 11:59	1
12:00 - 12:59	2
13:00 - 13:59	1
14:00 - 14:59	6
15:00 - 15:59	4
16:00 - 16:59	3
17:00 - 17:59	7
18:00 - 18:59	3
19:00 - 19:59	5
20:00 - 20:59	7
21:00 - 21:59	4
22:00 - 22:59	2
23:00 - 23:59	1

Page # 1 of 1